Bradford Care Homes Weekly Covid-19 Tracker

100%

95%

90%

85%

80%

75%

70%

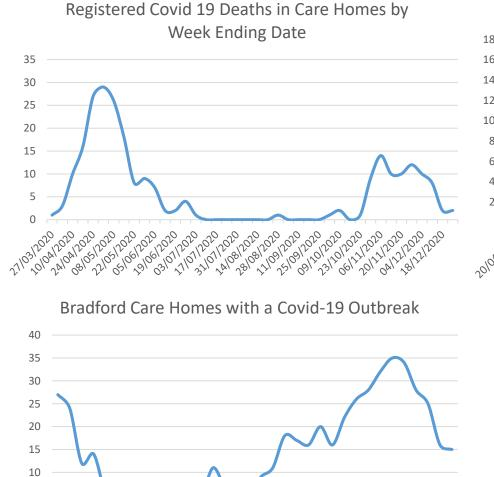
65%

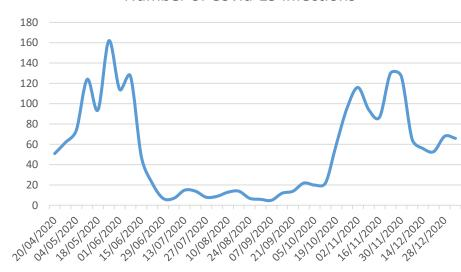
60%

79%

77%







Bradford Care Home Occupancy Rate

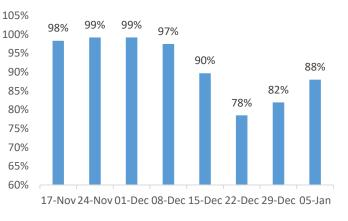
77%

76%

76%

75%





Data Sources: Weekly Deaths, Office National Statistics.

0

18/05/2020 01/06/2020 1510612020 2910612020 13/07/2020 2710712020 1010812020 2610812020 0910912020 2210912020 06/10/2020 21/10/2020 04/12/2020 18/11/2020 02/12/2020 16/12/2020 30/12/2020

Covid Infections, Occupancy and Tracker, NESC Capacity Tracker.

77%

77%

17-Nov 24-Nov 01-Dec 08-Dec 15-Dec 22-Dec 29-Dec 05-Jan

Outbreaks, HPT Bradford



Data	Latest	Change
Deaths	2	0
Infections	66	-2
Outbreaks	15	-1
Occupancy	76%	-1%
Tracker completed	88%	+6%